



## LIVESTOCK PRODUCTION



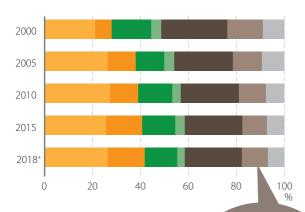
## SHARE OF AGRICULTURE, FORESTRY AND FISHERY IN TOTAL ECONOMY OF HUNGARY IN 2018

in terms of GDP: 3.6%+

in terms of employment:

4.8%

#### STRUCTURE OF AGRICULTURAL OUTPUT



Cereals

Industrial crops and forage plants

■ Vegetables and fruits

Other crop products

Animals

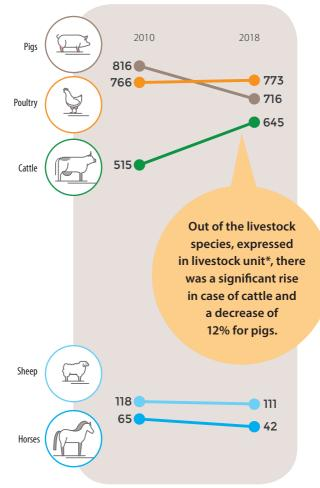
Animal products

Services and secondary activities

The proportion
of the production
of live animals and
animal products decreased
within agricultural
production
after 2000.

<sup>&</sup>lt;sup>+</sup> Preliminary data.

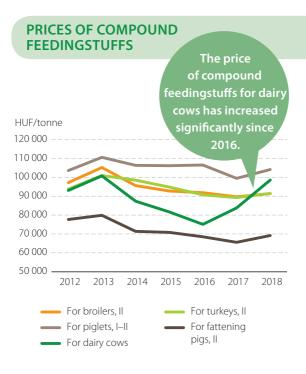
# LIVESTOCK IN THOUSAND LIVESTOCK UNITS



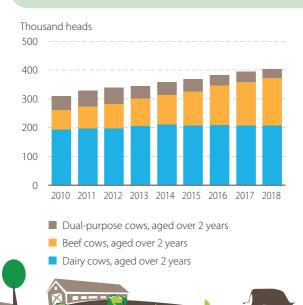
\*Livestock unit: a standard measurement unit that allows the aggregation of the various species and categories (age, sex) of livestock by using specific coefficients in order to enable comparison.



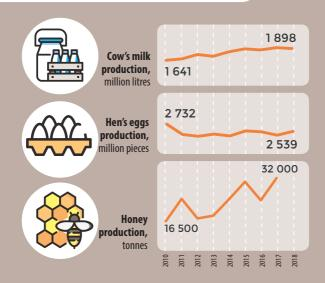




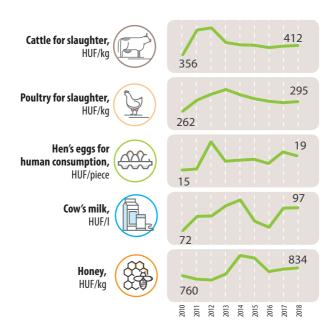
#### **COW STOCK AND ITS STRUCTURE**



#### PRODUCTION OF ANIMAL PRODUCTS



### PROCUREMENT PRICE OF ANIMAL PRODUCTS



# DATA ON AGRICULTURE FOR AGRICULTURE, AGRICULTURAL CENSUS, 2020

The 2020 Agricultural Census will be carried out by the Hungarian Central Statistical Office between 15 May and 30 June 2020. The aim of the census is to follow up the structural changes in agriculture and to provide accurate and reliable data for national decision-makers, the EU and farmers. Respondents can contribute actively to achieving this goal by accurate reporting.

Within the framework of the 2020 Census about 750 thousand addresses will be visited in Hungary. The data will be collected solely via electronic devices and it will also be possible to complete the questionnaire on-line.



**Information on agricultural censuses:** www.ksh.hu/agricultural\_census\_fss



Agricultural statistical data: www.ksh.hu/engstadat (4.1. Agriculture)



**Dissemination database:** statinfo.ksh.hu/Statinfo/themeSelector. jsp?&lang=en



**Publications:** 

www.ksh.hu/apps/shop.lista?p\_ lang=EN&p\_temakor\_kod=OM